# Bactiguard®

# Investor presentation Q3 2022

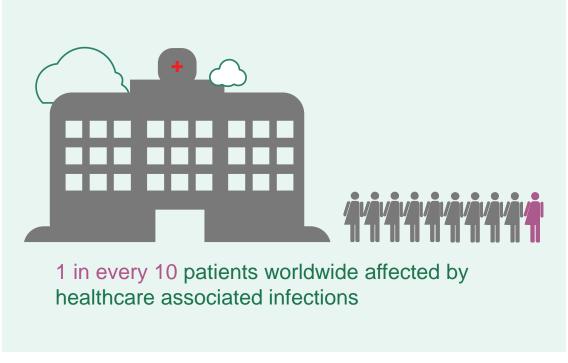
27 October, 2022

Anders Göransson, CEO Carin Jakobson, CFO



## The need for infection prevention have never been greater





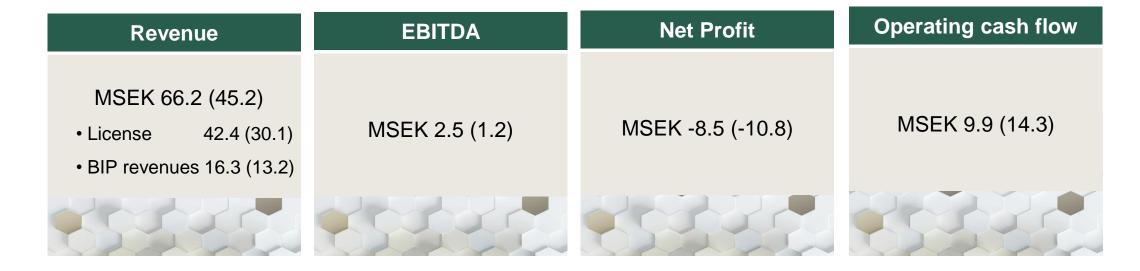






## Bactiguard – third quarter 2022

Key Financials, Q3 2022 (Q3 2021)



Strong revenue growth of 46%, adjusted for currency effects 15% compared to Q3 2021 EBITDA positive even if impacted by planned investments in line with the focused growth strategy



## **Business Highlights – License revenue**

Another quarter with strong BD revenue and significant revenue from Zimmer Biomet and Dentsply Sirona

License New license



Q3 2022: MSEK 34,8 (29,1) + 19%\*

- The underlying business is stable on an annual basis – back to pre-covid levels
- Volumes may vary between quarters, also Q3 last year was strong





Q3 2022: MSEK 7,6 (0,9) NA%\*

- Zimmer Biomet: Fees for contract manufacturing, development work, and a growing royalty from the trauma implants in EMEA
- Dentsply Sirona: Fees for work performed in the development agreement

<sup>\*</sup> including currency effects

## **Business Highlights – Zimmer Trauma**

Good traction in EMEA launch, further evidence generation and regulatory work

#### ZIMMER BIOMET TRAUMA

- Zimmer® Natural Nail® (ZNN)
   Bactiguard-implants launch
   continues across EMEA, with Germany
   and Italy in the forefront
- To validate the efficacy of our technology, patients are being recruited to several clinical trials at leading European hospitals
- The regulatory efforts to approve Bactiguard implants in more key markets are progressing







## Two licence partners with products in the market

BD with IC (Infection Control) Urinary Catheters and ZB with ZNN Bactiguard Trauma nail







Foley catheters

Trauma implants





## Significant work ongoing in the two recent agreements

License and new license business







Foley catheters

Trauma implants



- Hips and knees replacements
- Sports medicine
- Craniomaxillofacial
- Thorax applications



Dental

Additional licence agreements signed with Smartwise in Sweden in 2017 and with Well Lead in China in 2018


<sup>\*</sup> Currently a global development partnership with a license option



## **Business Highlights – Bactiguard product portfolio**

Growth in focus areas: BIP Urinary Catheters and Wound Care

- Growth in focus products, amplified by a positive currency effect, but below our ambition
- Good momentum in Nordic, India and Malaysia, while other markets weaker in Q3
- Momentum in BIP Foley (Urinary catheters) and Bactiguard Woundcare
- Continued investment for MDR and other regulatory approvals





## Right timing to fuel growth

Strong base and now expanded patent protection until 2039



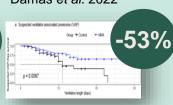
#### **Strong clinical evidence**

- >200 million catheters used with no reported adverse event
- > 40 clinical studies incl. > 100 000 patients

**Urinary catheters** Kai-Larsen *et al.* 2021

CAUTI incidence —69%

Endotracheal tubes Damas et al. 2022



2

#### **Capital for growth**

 > 220 mSEK raised during the fall of 2021 to fund a fact based, focused growth



3

## Commercial and Coating capabilities

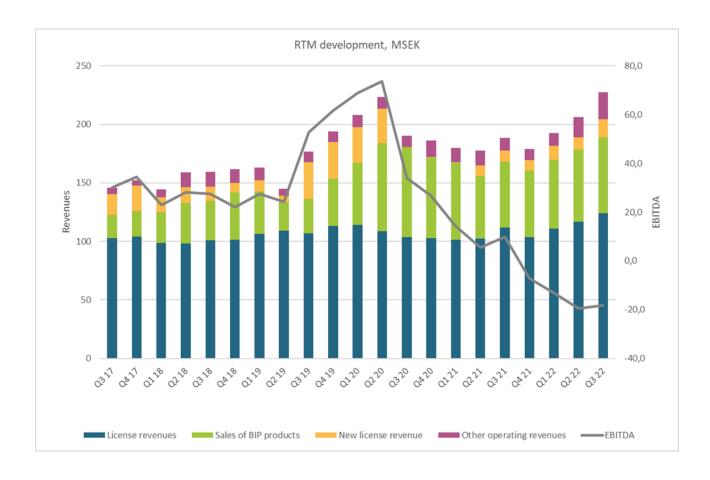
Strengthening commercial and coating capabilities for continued expansion



Our already strong IP protection was further strengthened as the European Patent Office granted a new patent until 2039



## **Rolling 12-month revenue**



- Rolling 12-months revenue numbers all-time high
- License
  - BD volume stable on a high level
  - Growing business from Zimmer Biomet
- BIP Growing in focus markets
- Good momentum in New license revenue from Zimmer Biomet and Dentsply Sirona



### **Financial overview**

Amounts in MSEK	2022 Jul-Sep	2021 Jul-Sep	2022 Jan-Sep	2021 Jan-Sep	2021 Full year	2021/22 RTM
Total revenues	66.2	45.2	181.3	133.0	179.0	227.4
EBITDA	2.5	1.2	-5.3	4.9	-7.2	-17.4
EBITDA margin %	3.8%	2.6%	-2.9%	3.7%	-4.0%	-7.7%
Depreciations	-13,5	-11,9	-37,1	-35,3	-47,0	-48,8
Net profit/loss	-8,5	-10,8	-38,7	-33,4	-58,8	-64,1
Operating cashflow	9.9	14.3	-3.9	18.9	7.2	-15.5

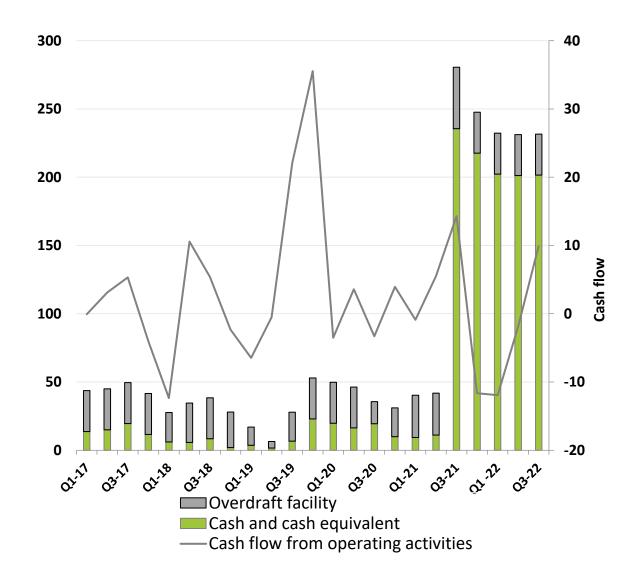
#### Jan-Sep 2022 vs Jan-Sep 2021

- Revenue MSEK 181.3 (133) an increase of 36% though higher license revenue of 31% and 20% higher BIP revenue.
- EBITDA of -5.3 (4.9) MSEK, mainly due to investments in line with the focused growth strategy.
- EBITDA for the quarter was positive 2.5 MSEK (1.2)



## Cash flow and liquidity

Cash and cash equivalent



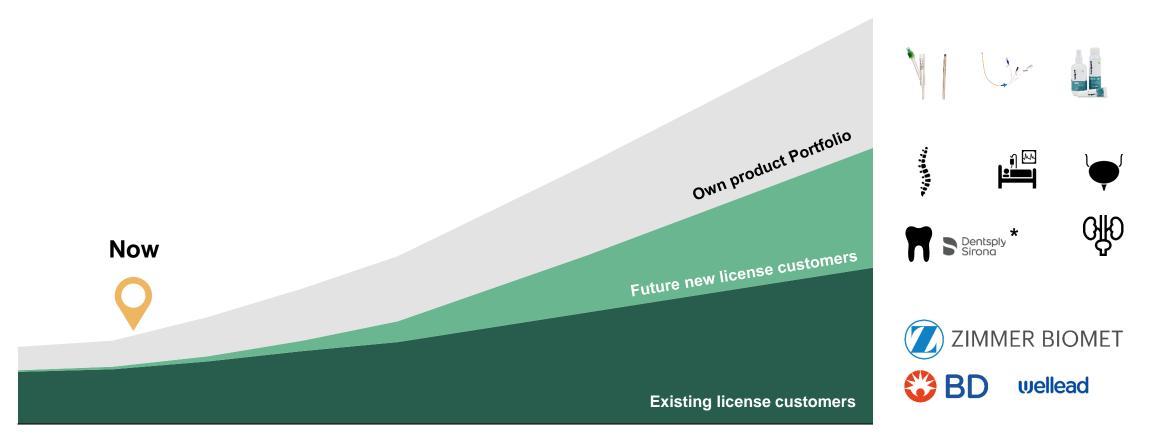
- Cash flow from operating activities was 9.9 MSEK (14.3)
- · SEB Overdraft facility unutilized,
- Available liquidity incl. overdraft facility 234.8 (280.5) MSEK

<sup>\*</sup> New share issue of MSEK 228 before transaction cost in Sept 2021



## There are three key growth drivers in our fight against infections

Illustrative



<sup>\*</sup> Currently a global development partnership with a license option

## **Bactiguard infection prevention – Safe and Effective**

Ten reasons to invest in Bactiguard





## **Questions & Answers**



Anders Göransson
CEO
+46 8 440 58 80
anders.goransson@bactiguard.com



Carin Jakobson CFO

+46 8 440 58 80 carin.jakobson@bactiguard.com



